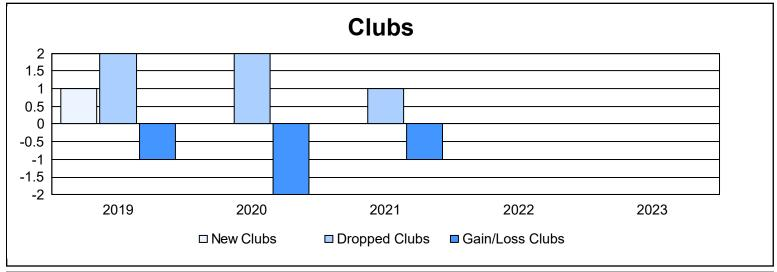
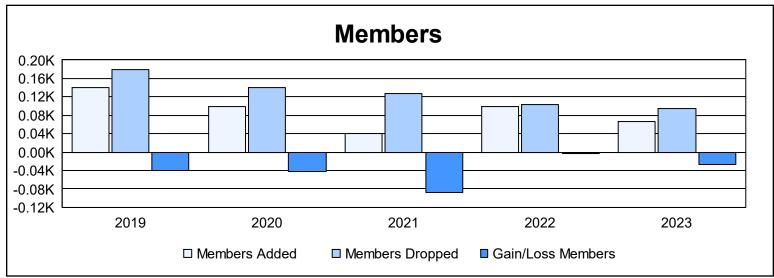
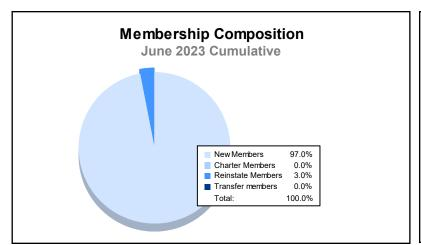
District 7 L

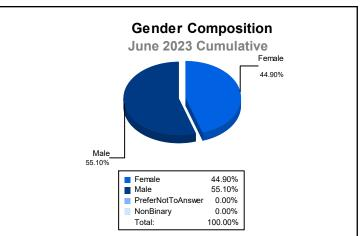
As of June 2023 Cumulative

Year	New Clubs	Dropped Clubs	Gain/ Loss Clubs	New Members	Charter Members	Reinstate Members	Transfer Members	Total Member Added	Total Members Dropped	Gain/ Loss Members
2018-2019	1	2	-1	102	28	8	3	141	180	-39
2019-2020	0	2	-2	62	30	3	4	99	141	-42
2020-2021	0	1	-1	35	0	3	3	41	128	-87
2021-2022	0	0	0	89	0	4	7	100	104	-4
2022-2023	0	0	0	65	0	2	0	67	94	-27
Average	0	1	-1	71	12	4	3	90	129	-40









MBR0065 Page 2 of 2 10/6/2023 2:51:20PM